# History and potential of <u>Non Evaporable</u> <u>Getter (NEG) technology</u>

Pedro Costa Pinto



www.cern.ch

Technology Department Vacuum Surfaces and Coatings group



Workshop on Advanced Materials and Surfaces CERN, November 2013

# OUTLOOK

**1** Evaporable and Non Evaporable Getters

**2** Brief history of Getters

3 NEG technology at CERN

4 Potential of NEG coatings





Vacuum, Surfaces & Coatings Group Technology Department

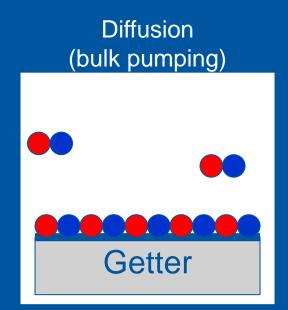
# **1** Evaporable and Non Evaporable Getters

Getters are materials capable of chemically adsorbing gas molecules (by chemisorption). To do so, their surface must be clean.

Chemisorption (surface pumping)

Limited to 1 monolayer(~10<sup>15</sup> molecules/cm<sup>2</sup>)

Reactive gases are pumped: CO, O<sub>2</sub>, H<sub>2</sub>O, N<sub>2</sub>, H<sub>2</sub>, CO<sub>2</sub> noble gases and methane are not pumped.



Very large capacity!

At room temperature only H<sub>2</sub> diffuses Other reactive gases require higher temperature



Vacuum, Surfaces & Coatings Group Technology Department

# **1** Evaporable and Non Evaporable Getters

Getters are materials capable of chemically adsorbing gas molecules (by chemisorption). To do so, their surface must be clean.

Getters can be classified by the way the clean surface is obtained:

In situ deposition of a fresh getter film (under vacuum)

**Evaporable Getters** 

Diffusion of the oxide layer into the bulk (usually by heating in vacuum)

Non Evaporable Getters (NEG)




Vacuum, Surfaces & Coatings Group Technology Department


### Evaporal Bei en blistony Eo fagettebse Getters

Getter pumping was reported for the first time in 1858 by Plucker. When working with gas discharges in vacuum he noticed that *"certain gases react with the cathode and the platinum deposited in the walls"*.

By the 1940s, industrialization of evaporable getters for vacuum tubes. (first phosphorous and then barium alloys). => reliability of

electronics.





Replacing a bad take meant checking among ENIAC's 19,000 possibilities,



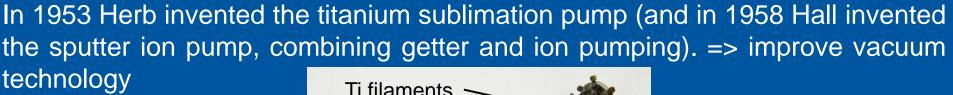





# **Brief history of getters**

Getter pumping was reported for the first time in 1858 by Plucker. When working with gas discharges in vacuum he noticed that *"certain gases react with the cathode and the platinum deposited in the walls"*.

By the 1940s, industrialization of evaporable getters for vacuum tubes. (first phosphorous and then barium alloys). => reliability of electronics.







Vacuum, Surfaces & Coatings Group Technology Department





# **Brief history of getters**

Getter pumping was reported for the first time in 1858 by Plucker. When working with gas discharges in vacuum he noticed that *"certain gases react with the cathode and the platinum deposited in the walls"*.

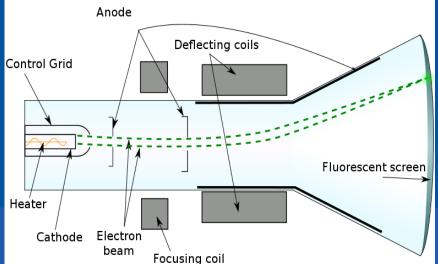
By the 1940s, industrialization of evaporable getters for vacuum tubes. (first phosphorous and then barium alloys). => reliability of electronics.

In 1953 Herb invented the titanium sublimation pump (and in 1958 Hall invented the sputter ion pump, combining getter and ion pumping). => improve vacuum technology

1966 The Total Yield Flash Getter extended the life of color tv tubes from 300 to 10 000 hours. (SAES Getters)



Vacuum, Surfaces & Coatings Group Technology Department







# NEGefectistory opf gettersN

1979 SAES Getters launches a Non Evaporable Getter (NEG) in form of strip. (developed with CERN for the Large Electron Positron collider).

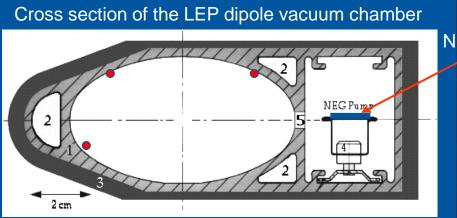




Vacuum, Surfaces & Coatings Group Technology Department



1979 SAES Getters launches a Non Evaporable Getter (NEG) in form of strip. (developed with CERN for the Large Electron Positron collider).







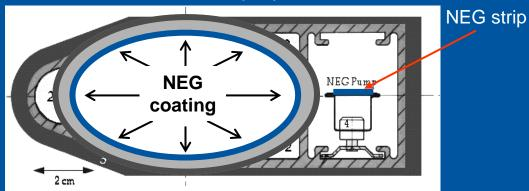
Vacuum, Surfaces & Coatings Group Technology Department




1979 SAES Getters launches a Non Evaporable Getter (NEG) in form of strip. (developed with CERN for the Large Electron Positron collider).

1998 Low activation temperature NEG coatings,(Ti-Zr-V), developed at CERN for the LHC.

Cross section to fet he ICE Padipade van una offeen ber







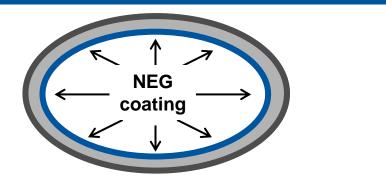
Vacuum, Surfaces & Coatings Group Technology Department



1979 SAES Getters launches a Non Evaporable Getter (NEG) in form of strip. (developed with CERN for the Large Electron Positron collider).

1998 Low activation temperature NEG coatings,(Ti-Zr-V), developed at CERN for the LHC.

Cross section of the LHC warm dipole vacuum chamber







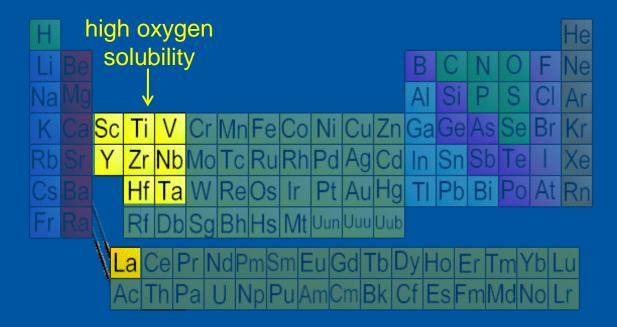
Vacuum, Surfaces & Coatings Group Technology Department



Known NEGs required very high activation temperatures (>> 350°C): Zr, Ti, Zr-AI, Ti-AI, Zr-V-Fe, Th-Ce-AI) (Usually as sintered powders or compressed in strips, pellets, rings)

CERN goal: find a NEG with low activation temperature. (compatible with the technical materials used for UHV: <400°C for stainless steel, <250°C for Cu, <200°C for Al)

More than 20 materials were investigated by combining 2 or 3 of this elements in the form of thin films. (Produced by DC Magnetron Sputtering)



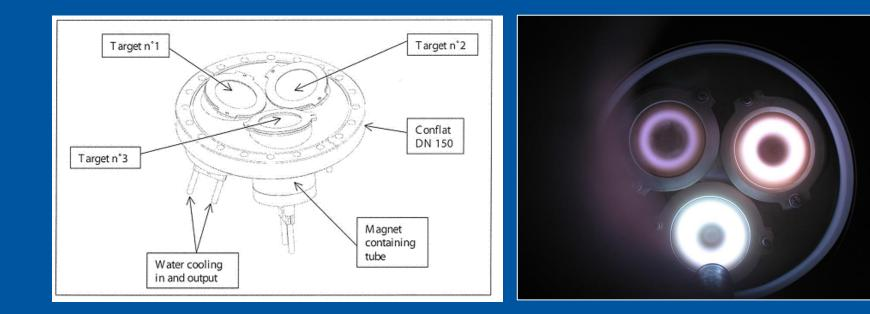




Known NEGs required very high activation temperatures (>> 350°C): Zr, Ti, Zr-Al, Ti-Al, Zr-V-Fe, Th-Ce-Al) (Usually as sintered powders or compressed in strips, pellets, rings)

CERN goal: find a NEG with low activation temperature. (compatible with the technical materials used for UHV: <400°C for stainless steel, <250°C for Cu, <200°C for Al)

More than 20 materials were investigated by combining 2 or 3 of this elements in the form of thin films. (Produced by DC Magnetron Sputtering)



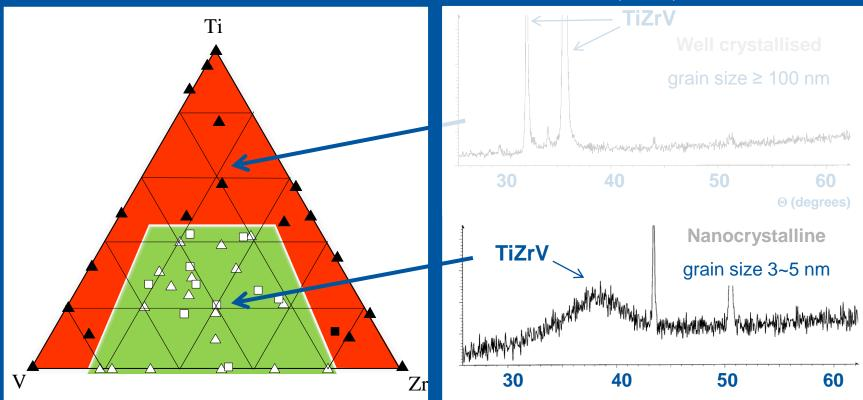


Vacuum, Surfaces & Coatings Group Technology Department



#### The *Ti-Zr-V* NEG coating can be activated at 180°C for 24 hours.

# Crystallographic structure (XRD)





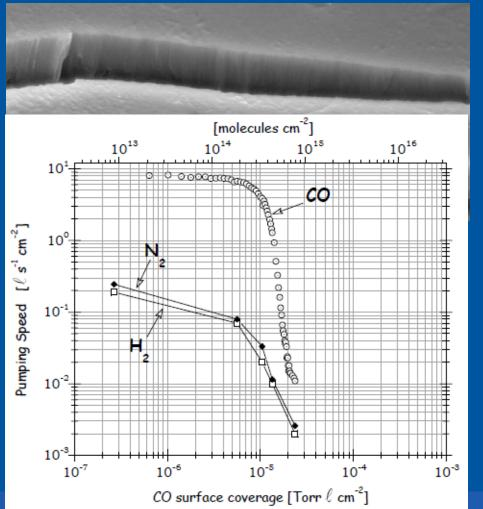
Vacuum, Surfaces & Coatings Group Technology Department

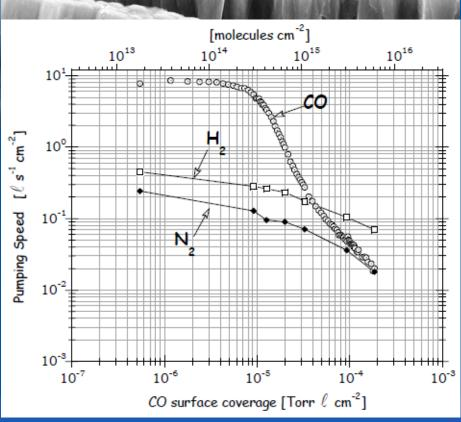


#### Vacuum properties 1: pumping speed versus coverage.

#### Smooth (coated at 100°C)

Rough (coated at 300°C)



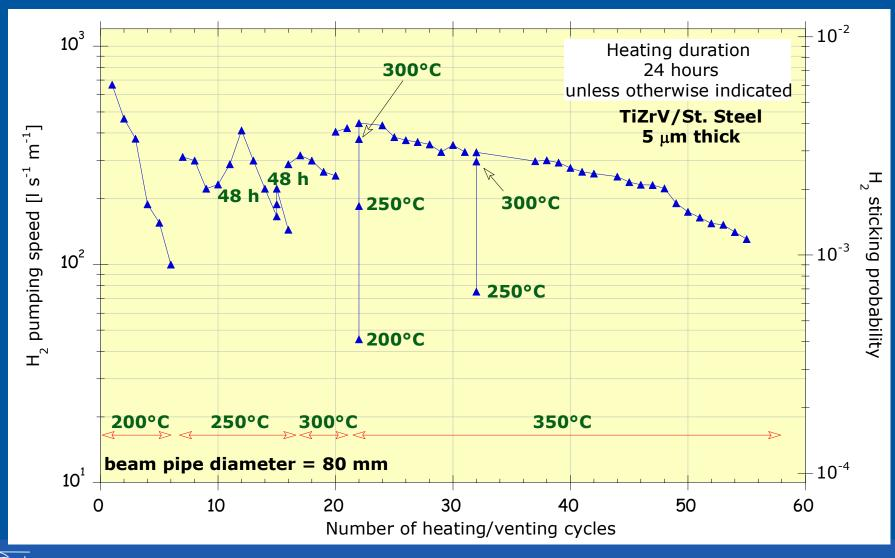


CÉRN

Vacuum, Surfaces & Coatings Group Technology Department



Vacuum properties 2: ageing (recovery after air venting)



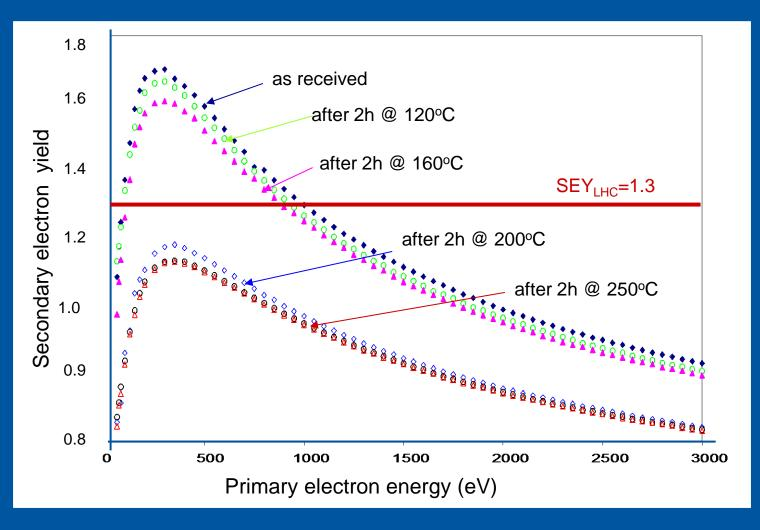
Vacuum, Surfaces & Coatings Group Technology Department

CFRN

# 3

# **NEG technology at CERN**

#### Anti electron multipacting properties 1: low Secondary Electron Yield (SEY).





*Vacuum, Surfaces & Coatings Group* Technology Department



At CERN, large scale production for the LHC and experiments by DC Cylinder Magnetron sputtering (DCCM) from a target of Ti, Zr and V wires (more than 1300 chambers).





Vacuum, Surfaces & Coatings Group Technology Department



# Referteahooders about Rys

At CERN, large scale production for the LHC and experiments by DC Cylinder Magnetron sputtering (DCCM) from a target of Ti, Zr and V wires (more than 1300 chambers). AND WORLD WIDE: *producers under CERN license* 





### **Potential of NEG coatings**

At CERN, large scale production for the LHC and experiments by DC Cylinder Magnetron sputtering (DCCM) from a target of Ti, Zr and V wires (more than 1300 chambers). AND WORLD WIDE: **users**, in design/study



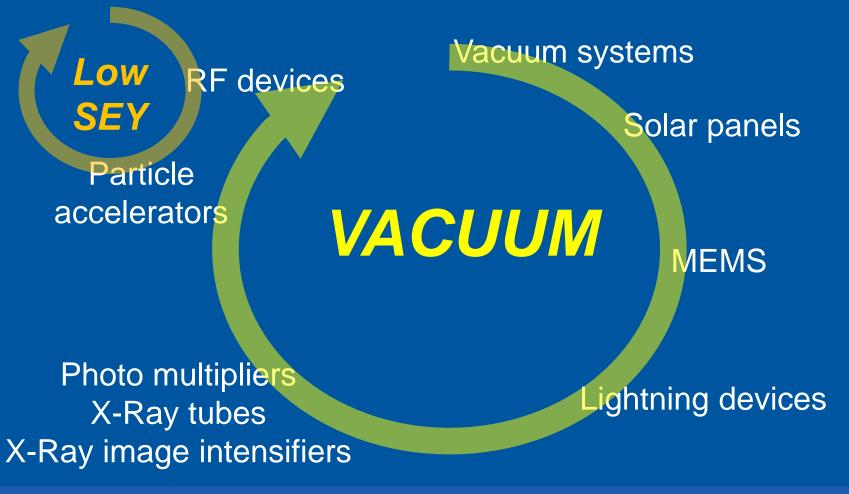


Vacuum, Surfaces & Coatings Group Technology Department



### **Potential of NEG coatings**

Applications of NEG coatings other than in particle accelerators:





Vacuum, Surfaces & Coatings Group Technology Department



### **Summary and future**

Due to their pumping properties, getters and NEGs became unavoidable in vacuum sealed devices.

The development of particle accelerators pushed the development of NEGs with low activation temperature and in the form of thin film coatings.

The anti electron multipacting properties, (low SEY), of NEG coatings became of major importance for positive particle accelerators and can potentially be applied to waveguides and RF devices.

These coatings are applied in more and more accelerators but also in other technology devices (solar panels, MEMS, X-Ray imaging, etc)

Future developments targets lowering the activation temperature (150°C), deposition in small aperture devices (beam pipes) and integration in new assembly techniques.



# Thank you for your attention.



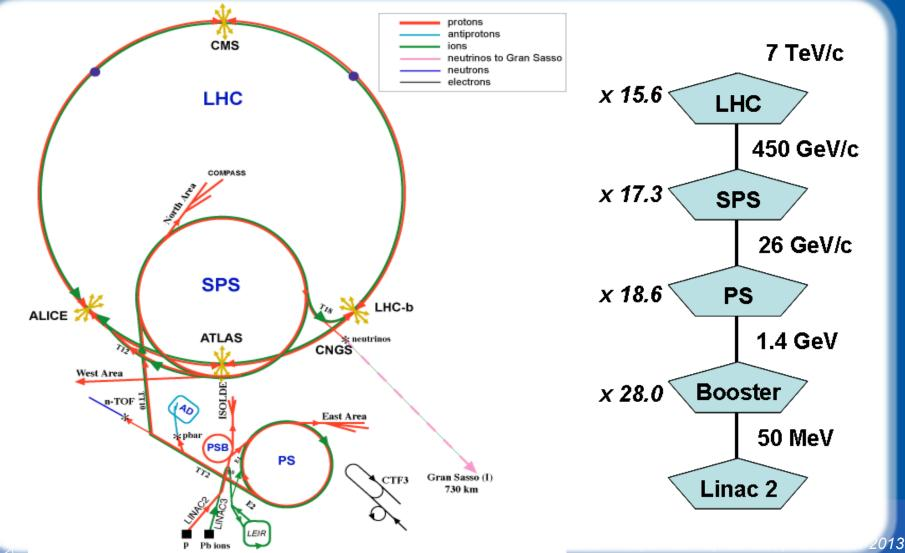
www.cern.ch



Workshop on Advanced Materials and Surfaces CERN, November 2013 1

#### Introduction to CERN

CERN European Organization for Nuclear Research: *supplies particle accelerators and detectors to the scientific community to probe the fundamental structure of the universe* 



➢ Vacuum required to minimize interaction of particles with the residual gas.

Long beam pipes => low conductance => requires distributed pumping.

➤To avoid electron multipacting, the internal walls of the beam pipes must have Low Secondary Electron Yield (SEY).

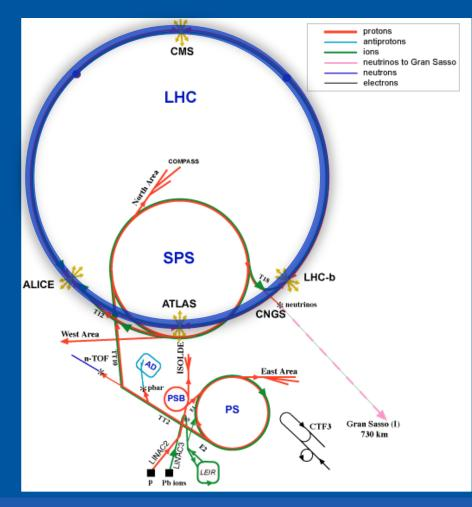


#### Motivation to develop NEG coating

Long Straight Sections (LSS) of the Large Hadron Collider (LHC)

Low pressure in long beam pipes
Multipacting threshold SEY<sub>max</sub>=1.3
Bakeable Beampipes (T>180°C)

#### CERN accelerators complex





Vacuum, Surfaces & Coatings Group Technology Department

#### Motivation to develop NEG coating

Long Straight Sections (LSS) of the Large Hadron Collider (LHC)

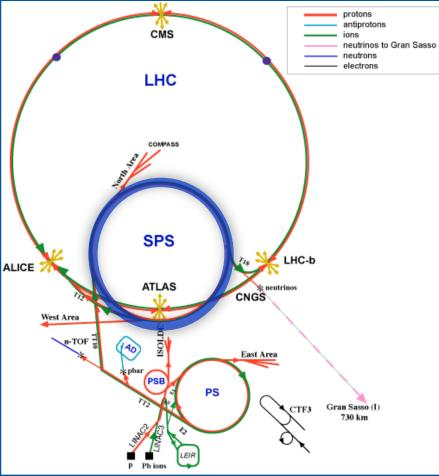
Low pressure in long beam pipes
Multipacting threshold SEY<sub>max</sub>=1.3
Bakeable Beampipes (T<350°C)</li>

#### Motivation to develop Carbon coatings

Upgrade the Super Proton Synchrotron (SPS)

•Multipacting threshold  $SEY_{max}$ =1.3

#### •Non Bakeable Beampipes



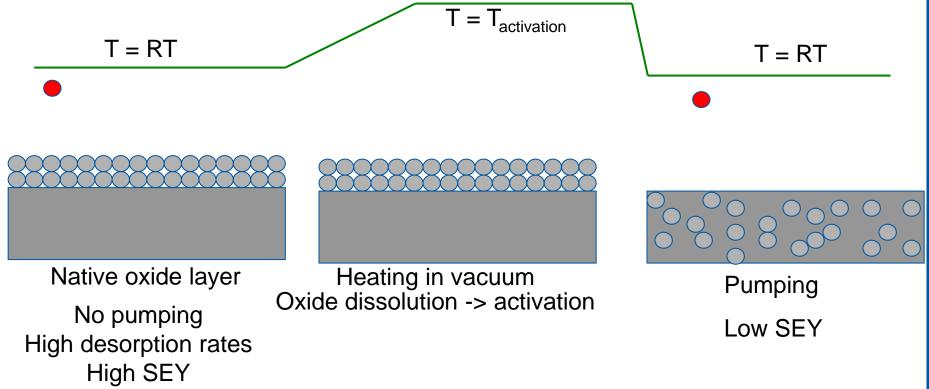
**CERN** accelerators complex





### **NEG coatings**

Getters are materials capable of chemically adsorbing gas molecules. To do so their surface must be clean. For <u>Non-Evaporable Getters</u> a clean surface is obtained by heating to a temperature high enough to dissolve the native oxide layer into the bulk.




NEGs pump most of the gas except rare gases and methane at room temperature






### **NEG coatings**

Large scale production for the LH( sputtering (DCCM) from a targe chambers)



riments by DC Cylinder Magnetron r and V wires (more than 1300



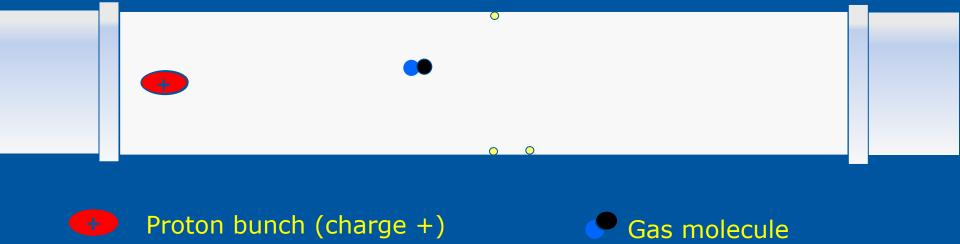


Vacuum, Surfaces & Coatings Group Technology Department

Vacuum required to minimize interaction of particles with the residual gas.

>Long beam pipes => low conductance => requires distributed pumping instead of localized pumping

> To avoid electron multipacting, the internal walls of the beam pipes must have Low Secondary Electron Yield (SEY).



Electron (charge -)



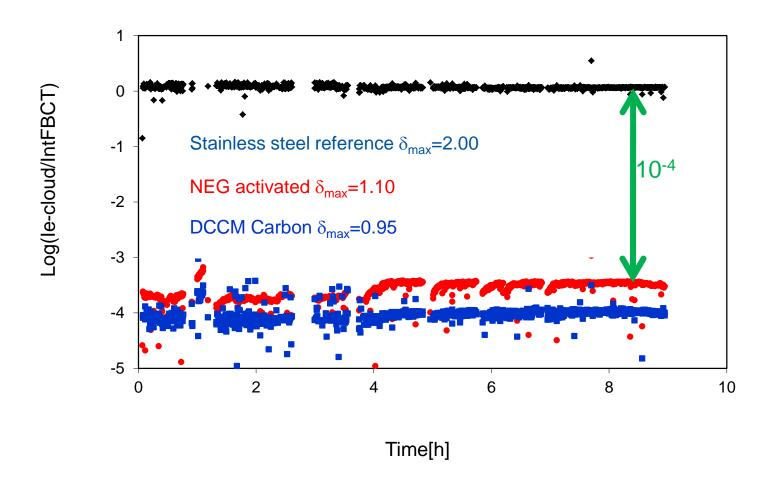


Vacuum. Surfaces & Coatings Group **Technology Department** 



### **NEG coatings**

#### Multipacting properties 2: Electron Multipacting.





Vacuum, Surfaces & Coatings Group Technology Department