



A new species of Anomognathus and new Canadian and provincial records of aleocharine rove beetles from Alberta, Canada (Coleoptera, Staphylinidae, Aleocharinae)

Jan Klimaszewski¹, David W. Langor², H.E. James Hammond², Caroline Bourdon¹

l Natural Resources Canada, Canadian Forest Service, Laurentian Forestry Centre, 1055 du P.E.P.S., P.O. Box 10380, Stn. Sainte-Foy, Québec, Quebec, Canada G1V 4C7 **2** Natural Resources Canada, Canadian Forest Service, Northern Forestry Centre, 5320-122 Street, Edmonton, Alberta, Canada T6H 3S5

Corresponding author: Jan Klimaszewski (jan.klimaszewski@canada.ca)

Academic editor: V. Assing | Received 2 February 2016 | Accepted 15 March 2016 | Published 14 April 2016

http://zoobank.org/7764F355-E5BE-4635-B17A-CC74CBD72B76

Citation: Klimaszewski J, Langor DW, Hammond HEJ, Bourdon C (2016) A new species of *Anomognathus* and new Canadian and provincial records of aleocharine rove beetles from Alberta, Canada (Coleoptera, Staphylinidae, Aleocharinae). ZooKeys 581: 141–164. doi: 10.3897/zookeys.581.8014

Abstract

A new species, *Anomognathus athabascensis* Klimaszewski, Hammond & Langor, **sp. n.**, and nine new provincial records including one new country record of aleocharine beetles are presented for the province of Alberta. Diagnostics, images of habitus and genital structures, distribution, natural history information and new locality data are provided for the newly recorded species. A checklist for all recorded aleocharines from Alberta is updated.

Keywords

Coleoptera, rove beetles, Staphylinidae, Aleocharinae, new provincial records, new species, Canada, Alberta

Introduction

A survey of beetles from several localities, mainly in the Athabasca region of Alberta, was conducted in 1997 by J. Hammond and D. Langor of the Canadian Forest Service, Northern Forestry Centre. As a result, 33 species of rove beetles were identified. Of these, 29 belong to aleocharines and 5 to other families of Staphylinidae (*Anotylus* sp., *Carpelimus* sp., *Heterothops minor* Smetana, *Phloeonoma laesicollis* Mäklin and *Phloeostiba lapponica*

Zetterstedt). Among the aleocharines, we discovered one species new to science, *Anomognathus athabascensis*, the second known species of this genus from North America, as well as one new country and eight new provincial distribution records for species known in other parts of Canada (Table 1).

These findings are reported together with an updated checklist of all species from the province (Table 1). The previous lists were published by Bousquet et al. (2013), Gouix and Klimaszewski (2007), and Klimaszewski et al. (2015).

Materials and methods

All specimens in this study were dissected to examine the genital structures. Extracted genital structures were dehydrated in absolute alcohol, mounted in Canada balsam on celluloid micro-slides, and pinned with the specimens from where they originated. Images of the entire body and the genital structures were taken using an image processing system (Nikon SMZ 1500 stereoscopic microscope; Nikon Digital Camera DXM 1200F, and Adobe Photoshop software).

Morphological terminology mainly follows that used by Seevers (1978) and Klimaszewski et al. (2011). The ventral side of the median lobe of the aedeagus is considered to be the side of the bulbus containing the foramen mediale, the entrance of the ductus ejaculatorius, and the adjacent ventral side of the tubus of the median lobe with the internal sac and its structures (this part is referred to as the parameral side in some recent publications); the opposite side is referred to as the dorsal part. In the species descriptions, microsculpture refers to the surface of the upper forebody (head, pronotum and elytra).

Depository/institutional abbreviations

LFC Natural Resources Canada, Canadian Forest Service, Laurentian Forestry Centre, R. Martineau Insectarium, Québec, Canada.

NoFC Natural Resources Canada, Canadian Forest Service, Northern Forestry Centre, Arthropod Museum, Edmonton, Alberta, Canada.

Abbreviations of Canadian provinces and territories

AB –	Alberta	NB –	New Brunswick	ON –	Ontario
NF –	Newfoundland	PE –	Prince Edward Island	QC –	Quebec
BC –	British Columbia	NS –	Nova Scotia	SK –	Saskatchewan
LB –	Labrador	NT –	Northwest Territories	YT -	Yukon Territory
MB –	Manitoba	NU –	Nunavut		

USA state abbreviations follow those of the US Postal Service.

Table 1. Species of Aleocharinae recorded from Alberta, and their provincial and territorial distribution within Canada. Provinces and territories in bold denote new records given in the present publication. Species marked with (†) indicate adventive species and species marked with (*) are Holarctic.

ALEOCHARINI	
Aleochara bilineata Gyllenhal†	AB, BC, MB, NB, NF, NS, ON, PE, QC, SK
Aleochara bimaculata Gravenhorst	AB, BC, LB, MB, NB, NF, NS, ON, QC, SK, NT
Aleochara castaneipennis Mannerheim	AB, BC, LB, NB, NF, NS, NT, ON, QC, YT; USA: AK
Aleochara fumata Mannerheim	AB, BC, LB, NB, NF, NS, NT, ON, QC, YT; USA: AK
Aleochara lacertina Sharp	AB, BC, MB, NB, NF, NS, ON, QC, SK
Aleochara lanuginosa Gravenhorst†	AB, BC, MB, NF, NB, NS, ON, QC, SK
Aleochara sekanai Klimaszewski	AB, LB, MB, NB, NT, ON, SK, YT; USA: AK
Aleochara speculicollis Bernhauer	AB, ON, QC
Aleochara suffusa (Casey)	AB, BC, MB, QC; USA: AK
Aleochara tahoensis Casey	AB, BC, MB, NB, NS, NT, ON, SK, YT
Aleochara verna Say	AB, BC, LB, MB, NB, NF, NS, ON, PE, QC, SK, YT; USA: AK
Aleochara villosa Mannerheim†	AB, BC, NB, QC
Tinotus morion (Gravenhorst)†	AB, BC, NB, NF, NS, ON, QC, SK; USA: CT, NV
ATHETINI	
Atheta borealis Klimaszewski & Langor	AB, NF
Atheta dadopora C.G. Thomson*	AB, BC, LB, NB, NF, NS, ON, PE, SK, YT; USA: AK, NY, PA, RI
Atheta districta Casey	AB, BC, LB, NB, NF, NS, ON, QC
Atheta fanatica Casey	AB, BC, LB, NB, NS, QC, SK, YT; USA: AK, NV
Atheta graminicola (Gravenhorst)*	AB, BC, LB, MB, NB, NF, NT, ON, QC, SK, YT; USA: AK, OR
Atheta hampshirensis Bernhauer	AB, BC, NB, NF, NS, ON, QC; USA: AK, CA, NC, NH, NY, OR, PA, RI, WA
Atheta klagesi Bernhauer	AB, NB; USA: ME, PA [all other previously published records of this species need to be revised]
Atheta modesta (Melsheimer)	AB, NB, NS, ON, QC; USA: CT, DC, MI, NY, PA, RI, VA, VT
Atheta platonoffi Brundin*	AB, BC, LB, NB, NF, NS, ON, SK, YT; USA: AK
Atheta pseudoklagesi	AB, NB [all published records of A. klagesi need to be revised
Klimaszewski &Webster	because they may contain mixed series with A. pseudoklagesi]
Atheta pseudosubtilis Klimaszewski & Langor	AB, LB, NB, NF, QC
Atheta remulsa Casey	AB, BC, LB, NB, NF, NS, ON, QC, YT
Atheta ventricosa Bernhauer	AB, BC, LB, NB, NF, NS, ON, QC, SK, YT; USA: AK, DC, NC, NJ, NY, PA, VT
Boreophilia davidgei Klimaszewski & Godin	AB, YT
Boreophilia islandica (Kraatz)*	AB, NF, NT, NU, YT; USA: AK
Boreostiba parvipennis (Bernhauer)	AB, LB, NF, NT, QC, YT; USA: AK, NH
Dalotia coriaria (Kraatz)†	AB, BC, NB, NS, ON; USA: LA, NY
Dinaraea angustula (Gyllenhal)†	AB, LB, NB, NF, NS, ON, PE, QC, YT; USA: CA, NY
Dinaraea pacei Klimaszewski & Langor	AB, BC, LB, NB, QC, YT; USA: AK
Dinaraea worki Klimaszewski & Jacobs	AB, QC
Earota dentata (Bernhauer)	AB, BC, MB, NB, NF, NS, ON, QC, YT; USA: AK
Liogluta aloconoides Lohse	AB, LB, NF, NS, YT
Lypoglossa franclemonti Hoebeke	AB, MB, NB, NF, NS, NT, ON, QC, SK, YT; USA: NY, VT
Mocyta breviuscula (Mäklin)	AB, BC, LB, NB, NF, NS, ON, QC, YT; USA: AK, OR
Mocyta fungi (Gravenhorst)†	AB, BC, LB, NB, NF, NS, NU, ON, PE, QC, SK, YT: USA: AK

Description of Management &	
Paragoniusa myrmicae Maruyama & Klimaszewski	AB, BC, LB
Philhygra botanicarum (Muona)*	BC, LB, NB, NF, NS, ON, SK, YT
Philhygra satanas (Bernhauer)	AB; USA: CA
Philhygra sinuipennis Klimaszewski & Langor	NB, LB, NF, SK, YT
Philhygra subpolaris (Fenyes)	AB; USA: AZ
Schistoglossa campbelli Klimaszewski	AB, BC
Schistoglossa hampshirensis Klimaszewski	AB, NB, QC; USA: NH
Seeversiella globicollis (Bernhauer)	AB, BC, NB, NF, NS, ON, QC, SK; USA: AZ, CO, ID, MN, MT, NH, SD, WI; Mexico; Guatemala
Strophogastra pencillata Fenyes	AB, MB, NB, NS, ON, QC
Trichiusa pilosa Casey	AB, BC, NS, ON; USA: ID, IN, KS, OH, RI
AUTALINI	
Autalia rivularis (Gravenhorst)†	AB, BC, LB, NB, NF, NS, ON, QC
FALAGRINI	125, 25, 125, 115, 115, 115, 115, 125
Falagria caesa Erichson†	AB, NB, ON, QC
Falagria dissecta Erichson	AB, BC, MB, NB, NS, ON, QC; across USA
GYMNUSINI	TID, DC, IVID, IVD, IVO, OIV, QC, across COII
	AB, BC, LB, MB, NB, NF, NS, NT, NU, ON, QC, YT; USA: AK
Gymnusa atra Casey*	
Gymnusa pseudovariegata Klimaszewski HOMALOTINI	AB, BC, LB, MB, NB, NF, NS, NT, ON, QC, YT; USA: AK
Agaricomorpha vincenti Klimaszewski & Webster	AB, NB
Anomognathus athabascensis Klimaszewski, Hammond & Langor, sp. n.	AB
Gyrophaena keeni Casey	AB, BC, LB, NB, NF, ON, QC, YT; USA: FL, MA, MT, NH, NY, TN, WA, WI
Gyrophaena modesta Casey	AB, NB, NF, NS, ON; USA: IL, IN, MI, MN, NH
Gyrophaena nana (Paykull)*	AB, BC, MB, NB, NF, NS, ON; USA: MA, ME, MT, WI, WY
Gyrophaena sculptipennis Casey	AB, NB, NS, ON, QC; USA : MA, NH, NY, WI
Gyrophaena uteana Casey	AB, BC, NB, ON, QC, SK; USA: CA, CO, UT
Gyrophaena wisconsinica Seevers	AB, NB, QC; USA: WI
Homalota plana (Gyllenhal)†	AB, NB, NF, NS; USA: AK; Palaearctic: Europe, Asia
Leptusa gatineauensis Klimaszewski & Pelletier	AB, BC, NB, NF, NS, ON, QC
Neotobia albertae Ashe	AB, MB, NB, ON, QC
Phymatura blanchardi (Casey)	AB, NB, ON
Silusa californica Bernhauer	AB, BC, LB, NB, NF, NS, ON, PE, QC, YT; USA: AK, CA, MN
Silusa densa Fenyes	AB, LB, NB, NF; USA: CA
Silusa langori Klimaszewski	AB, NB
LOMECHUSINI	
Pella criddlei (Casey)	AB, MB, QC
Pella gesneri Klimaszewski	AB, MB, NB, ON
Xenodusa reflexa (Walker)	AB, BC, MB, NB, NS, QC, ON, SK
ALTIONASA TETESAL (WAINCI)	
MYLLAENINI	AB, BC, IVID, IVB, IVB, QC, OTV, SK

Myllaena insomnis Casey	AB, BC, LB, MB, NB, NF, NS, NT, ON, QC, SK, YT; USA: AK, ID, MA, MN, WI
OXYPODINI	
Devia prospera (Erichson)*	AB, BC, LB, MB, NB, NT, ON, SK, YT; USA: AK, CO, MI, MN, NM, OR, SD, UT, WA, WY
Gnathusa eva Fenyes	AB, BC, YT; USA: CA
Gnathusa tenuicornis Fenyes	AB, BC, NB, YT; USA: CA, OR
Gnypeta caerula (C.R. Sahlberg)*	AB, BC, LB, MB, NB, NF, NS, NT, ON, PE, QC, SK, YT; USA: AK
Gnypeta canadensis Klimaszewski	AB, ON
Gnypeta carbonaria (Mannerheim)	AB, MB, NB, NF, NT, ON, QC, SK; USA: AK
Gnypeta helenae Casey	AB, BC, ON
Hylota cryptica Klimaszewski & Webster	AB, NB
Oxypoda canadensis Klimaszewski	AB, LB, MB, NF, NT, ON, QC, YT; USA: AK
Oxypoda convergens Casey	AB, LB, NB, NF, NS, ON, QC; USA: IA, MO, NY
Oxypoda frigida Bernhauer	AB, BC, LB, NF, NB, NS, NT, ON, QC, YT; USA: AK
Oxypoda grandipennis (Casey)	AB, BC, LB, NB, NF, NS, ON, QC, SK, YT; USA: AK, NH
Oxypoda hiemalis Casey	AB, LB, NB, NF, NS, NT, ON, QC; USA: AK
Oxypoda lacustris Casey	AB, BC, LB, MB, NB, NF, NS, NT, ON, QC, SK, YT; USA: AK
Oxypoda lucidula Casey	AB, LB, MB, NB, NF, NT, ON, QC, YT; USA: AK, IA, MO, NH, NY
Oxypoda operta Sjöberg†	AB, LB, NS, ON, QC, YT; USA: NH
Oxypoda orbicollis Casey	AB, LB, NB, NS, ON, QC, SK, YT; USA: WI
Oxypoda pseudolacustris Klimaszewski	AB, NB, NF, NS, ON, QC, SK
Tachyusa americanoides Casey	AB, BC, MB, NB, NF, NS, NT; USA : IL, MA, NH, NY
PLACUSINI	
Placusa incompleta Sjöberg†	AB, BC, NB, NF, NS, ON, QC; USA: WA
Placusa pseudosuecica Klimaszewski	AB, BC, ON, QC
Placusa tachyporoides (Waltl)†	AB, BC, NB, NS, ON, QC
Placusa tacomae Casey	AB, BC, NB, NF, NS, NT, ON, QC, YT; USA: AZ, MA, WA, WI
Placusa vaga Casey	AB, BC, NB, NS, NT, ON, QC, YT; USA: CA
96 species, 9 new records including one new country record and one new species.	7 adventive and 4 Holarctic species

Discussion

A new study of aleocharine rove beetles from Alberta revealed one subcortical species new to science, and eight other species representing new provincial records, including one new to Canada. A checklist of aleocharine species from Alberta, including present data, indicates 96 species classified in nine tribes. Of these, 78 are considered to be native species, six Holarctic and 12 adventive (Table 1). The total number of 96 species is very low in comparison with the eastern provinces and reflects poor knowledge of this group in Alberta. The true number of aleocharines in Alberta remains unknown but it is anticipated to be comparable to or surpass that of Newfoundland and Labrador, currently estimated at 189 species (Klimaszewski et al. 2011, and unpublished data). New taxonomic inventories are badly needed to provide baseline taxonomic data by which to assess change due to anthropogenic and natural disturbances and climate change.

Taxonomic review

ATHETINI Casey

Atheta (s. str.) borealis Klimaszewski & Langor

Figs 1–4

Atheta (s. str.) borealis Klimaszewski & Langor, in Klimaszewski et al. 2011: 116.

Diagnosis. This species may be distinguished from other Nearctic *Atheta* (s. str.) by its uniformly black and glossy body, sparse pubescence of forebody, antennal articles elongate, and the shape of its genital structures (Figs 2–4). For a detailed description, see Klimaszewski et al. (2011).

Distribution.

Origin	Nearctic
Distribution	Canada: NF, AB
New records	New provincial record: Canada, Alberta : Slave Lake, 4 km SW Mitsue Lake, 55.2080°N,
	114.6789°W, Hammond window-trap, H-68-3-6 (SL), 1997.08.11 (NoFC) 1 female
Reference	Klimaszewski et al. 2011

Natural history. Very little is known about the life history of this species. Adults in Newfoundland were captured in pitfall traps on a coastal limestone barren and in riparian forest (Klimaszewski et al. 2011). The Alberta specimen was captured in a window-trap attached to aspen snag in boread aspen forest harvested 29 years previously. Adults were collected in August in Alberta and Newfoundland.

Comments. This species is likely continuously distributed in northern boreal forest of Canada.


Atheta (Dimetrota) hampshirensis Bernhauer

Figs 5-12

Atheta (Dimetrota) hampshirensis Bernhauer 1909: 525, Gusarov 2003: 43, Klimaszewski et al. 2011: 139.


Diagnosis. This species may be distinguished from other Nearctic *Atheta* (*Dimetrota*) by its small size (length 2.2–2.6 mm), uniformly black body, dense and asperate punctation of forebody, antennal articles slightly to strongly transverse (Fig. 5), and the shape of its genital structures (Figs 6–12). For a detailed description, see Klimaszewski et al. (2011).

This species may be confused with *A. dadopora* Thomson and *Strophogastra pencillata* Fenyes. *Strophogastra pencillata* differs from *A. hampshirensis* by having numerous



Atheta borealis

Figures 1–4. *Atheta* (s. str.) *borealis* Klimaszewski & Langor (female): **I** habitus in dorsal view **2** tergite VIII **3** sternite VIII **4** spermatheca. Scale bar of habitus = 1 mm; remaining scale bars = 0.2 mm.



Atheta hampshirensis

Figures 5–12. *Atheta* (*Dimetrota*) *hampshirensis* Bernhauer: **5** habitus in dorsal view **6** median lobe of aedeagus in lateral view **7** median lobe of aedeagus in dorsal view **8** male tergite VIII **9** male sternite VIII **10** female tergite VIII **11** female sternite VIII **12** spermatheca. Scale bar of habitus = 1 mm; remaining scale bars = 0.2 mm.

strong ventral setae near the apical part of the abdomen and *A. dadopora* is more elongate and has different body proportions. All three species differ in the shape of male tergite VIII, median lobe of aedeagus and spermatheca.

Distribution.

Origin	Nearctic
Distribution	Canada: NF, NS, NB, QC, ON, AB, BC. USA: AK, CA, NC, NH, NY, OR, PA, RI, WA
New records	New provincial record: Canada, Alberta: Smith, 10 km N Lawrence Lake, 55.0432°N,
	113.6650°W, Hammond window-trap, H-95-3-1 (LL), 1997.07.16 (NoFC) 1 female
References	Bernhauer 1909, Lohse and Smetana 1985, Klimaszewski and Winchester 2002, Gusarov
	2003, Klimaszewski et al. 2005, Webster et al. 2009, Majka and Klimaszewski 2008,
	2010, Klimaszewski et al. 2011

Natural history. In Newfoundland, adults were collected from June to August using carrion-baited pitfall traps and flight intercept traps in mixedwood and coniferous forest types and on coastal barrens (Klimaszewski et al. 2011). In British Columbia, adults were taken from Sitka spruce forest, June through September, with peak abundance in August/September (Klimaszewski and Winchester 2002). In New Brunswick, adults were found in red spruce forest from July to September (Klimaszewski et al. 2005), and in Nova Scotia in coniferous and deciduous forests, open habitats, on mushrooms, in compost and on carrion (Majka and Klimaszewski 2008).


The Alberta female was captured in July in a window-trap attached to the trunk of an aspen snag in a two-year-old harvested boreal aspen stand.

Comments. This species is broadly distributed in Canada and the USA.

Atheta (Pseudota) pseudoklagesi Klimaszewski & Webster Figs 13–20

Atheta (Pseudota) pseudoklagesi Klimaszewski & Webster (in Webster et al. 2016: 132)

Diagnosis. This is a sibling species of *A. klagesi* Bernhauer and was frequenly confused with the latter in collections. It may be distinguished from *A. klagesi* by its slightly larger size, less glossy body, less intense yellowish colouration of spots on elytra, less intense yellowish colouration of legs, bases of antennae and maxillary palps and overall less contrasting body colour (Fig. 13); median lobe of aedeagus has longer tubus and slightly different shape of apex in lateral view (Fig. 14); spermatheca is very similarly shaped in the two species (Fig. 20), and females may be difficult to identify without accompanying males.



Atheta pseudoklagesi

Figures 13–20. Atheta (Pseudota) pseudoklagesi Klimaszewski & Webster: **13** habitus in dorsal view **14** median lobe of aedeagus in lateral view **15** median lobe of aedeagus in dorsal view **16** male tergite VIII **17** male sternite VIII **18** female tergite VIII **19** female sternite VIII **20** spermatheca. Scale bar of habitus = 1 mm; remaining scale bars = 0.2 mm.

Distribution.

Origin	Nearctic
Distribution	Canada: NB, AB. Currently known only from New Brunswick and Alberta, but because
	of confusion with <i>A. klagesi</i> . This species will undoubtedly prove to be more widespread.
New records	New provincial record: Canada, Alberta: Ft. McMurray, 15 km N Mariana Lake,
	56.1848°N, 111.9513°W, Hammond window-trap, F-95-3-1 (FM), 1997.07.09 (NoFC)
	1 female; Ft. McMurray, 15 km N Mariana Lake, 56.1848°N, 111.9513W, Hammond
	window-trap, F-95-3-3 (FM), 1996.08.01 (NoFC) 1 male; same data except – F-95-3-1
	(FM), 1997.07.24 (NoFC) 1 male.
Reference	Webster et al. (2016)

Natural history. In New Brunswick, adults of this species were found in mature mixed forest, old-growth and old white spruce and balsam fir forests, a mature red spruce forest, and in a wet alder swamp (Webster et al. 2016). Specimens were collected from coral fungi on *Populus* log, fleshy polypore fungi at base of a dead standing *Populus*, in decaying gilled mushrooms, in gilled mushrooms, and under bark of red spruce (Webster et al. 2016). Adults were collected from May to September. The Alberta specimens were captured in July in a window-trap.

Comments. This species is very likely broadly distributed in Canada and the northern USA, but the existing records for *A. klagesi* (except for type series) need to be revised because they may contain mixed series of *A. klagesi* and *A. pseudoklagesi*.

Philhygra subpolaris (Fenyes)


Figs 21-26

Brundinia subpolaris Fenyes 1909: 423.

Diagnosis. This species may be distinguished from other Canadian *Philhygra* by its small subparallel body (length 2.8-3.2 mm), colour dark brown with reddish or yellowish elytra and darker scutellar section, subquadrate pronotum, elytra slightly longer than pronotum, antennal articles V-X subquadrate to slightly elongate (Fig. 21), and distinctive genital structures and terminalia (Figs 22–26).

Distribution.

Origin	Nearctic
Distribution	Canada: AB . USA: AZ
New records	New country and provincial record: Canada, Alberta: Athabasca, 19 km N Calling Lake,
	55.3046°N, 113.4848W, Hammond window-trap, H-95-2-2, 1997.07.24 (NoFC) 1
	male; Lacombe, La17-2002 pitfall, 52.28°N, 113.44°W, 11–18.07.2003, plot#108 back
	(LFC) 1 male, same data except 27.06–4.07.2003, plot#306 front (LFC) 1 male; La52-
	2003 pitfall, 3-10.07.2003, plot#106 (LFC) 1 female; La17-2005, 7-14.07.2005, J.
	Broatch (LFC) 1 male, 1 sex undetermined.
Reference	Fenyes 1909



Figures 21–26. *Philhygra subpolaris* (Fenyes): **21** habitus in dorsal view **22** median lobe of aedeagus in lateral view **23** male tergite VIII **24** male sternite VIII **25** female tergite VIII **26** female sternite VIII. Scale bar of habitus = 1 mm; remaining scale bars = 0.2 mm.

Natural history. In Alberta, adults were caught in window traps attached to aspen snags in a boreal aspen stand harvested two years previously, and in pitfall traps deployed in canola fields. Adults were collected in July.

Comments. It is the first record of this species in Canada, and its broader distribution in Canada is unknown. It is probably continuously distributed in the Rocky Mountains, from Arizona in the south to Canada in the north.

HOMALOTINI Heer

Agaricomorpha vincenti Klimaszewski & Webster

Figs 27-33

Agaricomorpha vincenti Klimaszewski & Webster (2016).


Diagnosis. This species is distinguishable by its small body that is compact and narrowly oval in outline (Fig. 27); length 1.7–1.9 mm; uniformly black; forebody with strong microsculpture, that on elytra and abdomen forming scale-like structures, punctation coarse, sparse and flatly impressed, pubescence sparse and approximately evenly distributed on forebody (Fig. 27).

Agaricomorpha vincenti may be readily distinguished from A. websteri Klimaszewski & Brunke by the differently shaped pronotum, which is much broader than the elytra (Fig. 27), by its uniformly black body, and by the shape of median lobe of aedeagus (Fig. 28), male tergite VIII (Fig. 29), and spermatheca (Fig. 33).

Distribution.

Origin	Nearctic
Distribution	Canada: NB, AB
New records	New provincial record: Canada, Alberta : Athabasca, 19 km N Calling Lake, 553046°N,
	113.4848°W, Hammond window-trap, H-95-2-1, 1996.08.29, H-95-2-4, 1996.2.4,
	H-95-2-3, 1997.05.28 (NoFC) 1 male, 2 females; Smith, 10 km N Lawrence Lake,
	55.0432°N, 113.6650°W, Hammond window-trap, H-95-3-1, 1997.08.11, H-95-3-6,
	1996.09.24 (NoFC) 2 females.
Reference	Webster et al. (2016)

Natural history. In New Brunswick, specimens of *A. vincenti* were captured in Lindgren funnel traps in a rich Appalachian hardwood forest, a *Populus tremuloides* stand with a few conifers, an old-growth northern hardwood forest, and a hardwood forest on an island in a river. In Alberta, adults were captured in window traps attached to aspen snags in a boreal aspen stand harvested two years previously. Adults were



Agaricomorpha vincenti

Figures 27–33. *Agaricomorpha vincenti* Klimaszewski & Webster: **27** habitus in dorsal view **28** median lobe of aedeagus in lateral view **29** male tergite VIII **30** male sternite VIII **31** female tergite VIII **32** female sternite VIII **33** spermatheca. Scale bar of habitus = 1 mm; remaining scale bars = 0.2 mm.

collected during May, June, and July in New Brunswick, and in May, August and September in Alberta.

Comments. This species is probably continuously distributed from New Brunswick to Alberta and likely extends further to Alaska.

Anomognathus athabascensis Klimaszewski, Hammond & Langor, sp. n. http://zoobank.org/F7A228CE-1A0B-463F-A85E-79D846E8B3F9 Figs 34–40

Holotype (male). Canada, Alberta, Athabasca, 19 km N Calling Lake, 55.3046°N, 113.4848°W, Hammond window-trap, H-95-2-6 (CL), 1997.06.23 (NoFC). Paratypes. Canada, Alberta, Athabasca, 19 km N Calling Lake, 55.3046°N, 113.4848°W, Hammond window-trap, H-95-2-3 (CL), 1997.06.23 (LFC, NoFC) 1 female; Canada, Alberta, Athabasca, 19 km N Calling Lake, 55.3046°N, 113.4848°W, Hammond window-trap, H-95-2-3 (CL), 1997.07.09 (NoFC) 1 female.


Etymology. *Athabascensis* is a Latin adjective derived from the name of the Athabasca region in Alberta, where the type series was discovered.

Diagnosis. Body length 2.5-2.7 mm; narrow and flat (Fig. 34); more or less uniformly dark brown or reddish-brown with darker head and abdomen, with legs reddish-brown, moderately densely punctate and pubescent, pubescence short and adhering to the body, integument with dense meshed microsculpture, denser on forebody, sculpticells hexagonal, and punctation asperate on forebody; head large, rounded posteriorly and with postocular area strongly converging basally (Fig. 34), slightly wider and longer than pronotum, with small eyes shorter than postocular area; antennae with articles I-III elongate and IV-X subquadrate to slightly transverse (Fig. 34); pronotum about trapezoidal in shape, narrowest at base, widening apically to about apical third and then narrowed apically, slightly transverse, much narrower at base than elytra (Fig. 34); elytra flattened, longer than pronotum, with strong angular shoulders (Fig. 34); abdomen narrow and subparallel, paratergites well developed (Fig. 34). MALE. Median lobe of aedeagus with tubus strongly produced ventrally in lateral view (Fig. 35); internal sac without distinct sclerites (Fig. 35); tergite VIII truncate apically with three pairs of dorsal teeth and narrow median lobe (Fig. 36); sternite VIII wide, broadly rounded apically (Fig. 37). FEMALE. Tergite VIII truncate apically, with two large and hooked apically lateral teeth and some crenulation on apical margin (Fig. 38); sternite VIII rounded apically and with broad space between base of the disc and antecostal suture (Fig. 39); spermatheca with small spherical capsule and narrow and short stem (Fig. 40).

This species is readily distinguishable from *A. americanus* Casey, the only other representative of this genus in North America (Figs 41–44), by the different body proportions (Fig. 34), head large, longer and wider than pronotum (Fig. 34), and differently shaped tergite VIII of female (male of *A. americanus* is unknown), with two large and hooked apically lateral teeth (Fig. 38), while in *A. americanus* tergite VIII has two lateral teeth and one long median spine (Fig. 42).


Distribution. Known only from Alberta, Canada.

Natural history. This species was captured in June and July in Alberta. This is a subcortical species whose life history remains unknown. It is most likely associated with galleries of wood boring insects.



Anomognathus athabascensis

Figures 34–40. *Anomognathus athabascensis* Klimaszewski, Hammond & Langor: **34** habitus in dorsal view **35** median lobe of aedeagus in lateral view **36** male tergite VIII **37** male sternite VIII **38** female tergite VIII **39** female sternite VIII **40** spermatheca. Scale bar of habitus = 1 mm; remaining scale bars = 0.2 mm.



Anomognathus americanus

Figures 41–44. *Anomognathus americanus* (Casey): **41** habitus in dorsal view **42** female tergite VIII **43** female sternite VIII **44** spermatheca. Scale bar of habitus = 1 mm; remaining scale bars = 0.2 mm.

Gyrophaena sculptipennis Casey

Figs 45-51

Gyrophaena sculptipennis Casey 1906: 298; Seevers 1951: 689.

Diagnosis. This species is easily distinguishable from other *Gyrophaena* by body shape and colouration (Fig. 45), and the shape of the male and female genital structures (Figs 46-51). For a detailed description, see Seevers (1951).

Distribution.

Origin	Nearctic
Distribution	Canada: NB, NS, QC, ON, AB. USA: MA, NH, NY, WI
New records	New provincial record: Canada, Alberta: Ft. McMurray, 35 km N Mariana Lake,
	56.2821°N, 111.8337°W, Hammond window-trap, F-82-3-5 (FM), 1996.08.29 (NoFC)
	1 male.
References	Casey 1906, Seevers 1951, Bousquet et al. 2013

Natural history. Very little is known about the life history of this species. The Alberta specimen was captured in a window trap attached to aspen snag in a forest that burned 15 years previously. Adults were collected in Alberta in August and elsewhere in June and August (Seevers 1951).

Comments. This species is probably continuously distributed from Nova Scotia and New Brunswick to the eastern Rocky Mountains.

PLACUSINI Mulsant & Rey

Placusa vaga Casey

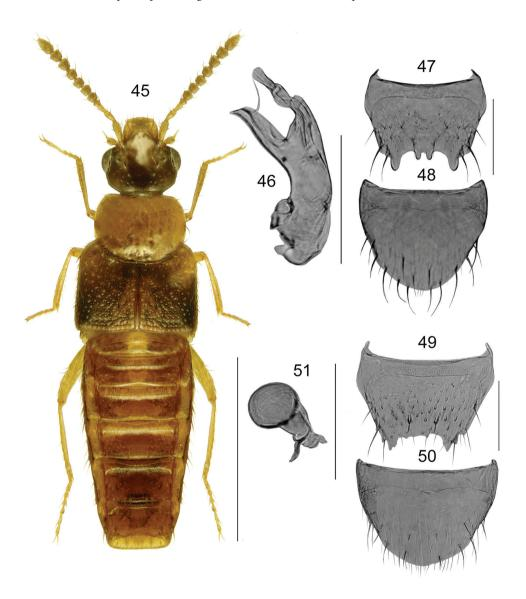
Figs 52–59

Placusa vaga Casey 1911: 189, Klimaszewski et al. 2001: 27; Bousquet et al. 2013: 123.

Diagnosis. This species is easily distinguishable from other Nearctic *Placusa* by its uniformly black to rarely dark brown body, long elytra (Fig. 52), and the shape of the genital structures (Figs 53–59). For a detailed description, see Klimaszewski et al. (2001).


Distribution.

Origin	Nearctic	
Distribution	Canada: NS, NB, QC, ON, AB, YT, NT, BC. USA: CA	
New records	New provincial record: Canada, Alberta: Ft. McMurray, 15 km N Mariana Lake,	
	56.1848°N, 111.9513°W, Hammond window-trap F-68-1-6 (SL), H-95-3-1 (LL) D.W.	
	Langor (NoFC) 1 male, 2 females	
References	Casey 1911, Klimaszewski et al. 2011, Bousquet et al. 2013	



Gyrophaena sculptipennis

Figures 45–51. *Gyrophaena sculptipennis* Casey: **45** habitus in dorsal view **46** median lobe of aedeagus in lateral view **47** male tergite VIII **48** male sternite VIII **49** female tergite VIII **50** female sternite VIII **51** spermatheca. Scale bar of habitus = 1 mm; remaining scale bars = 0.2 mm.



Placusa vaga

Figures 52–59. *Placusa vaga* Casey: **52** habitus in dorsal view **53** median lobe of aedeagus in lateral view **54–56** male tergite VIII **57–59** spermatheca. Scale bar of habitus = 1 mm; remaining scale bars = 0.2 mm.

Natural history. Very little is known about the life history of this species. Adults in Quebec were captured in coniferous forests and mainly trapped in Lingren funnel traps (Klimaszewski et al. 2001). The Alberta specimens were captured in a window-

traps attached to aspen snag in boreal aspen stands burned two years previously. Adults were collected in Alberta in August and elsewhere in June and August (Seevers 1951).

Comments. This species is likely continuously distributed from Nova Scotia to British Columbia in northern boreal forest.

OXYPODINI C.G. Thomson

Hylota cryptica Klimaszewski & Webster

Figs 60-66

Hylota cryptica Klimaszewski & Webster, in Webster et al. (2016)


Diagnosis. This species is distinguishable by length 3.2–3.4 mm, body narrowly oval, dark brown except for paler antennae, tarsi, and posterior part of elytra near suture (Fig. 60); forebody densely punctate and pubescent; head about one-third of maximum pronotal width; antennal articles IV-X from slightly elongate to subquadrate (Fig. 60); pronotum broadest at basal third and strongly narrowed apically, at base as wide as elytra (Fig. 60). *Hylota cryptica* may be separated from *H. ochracea* by its larger, broader and darker body, pronotum at least as wide as elytra at base (slightly narrower in *H. ochracea*), elongate antennal articles V-X (transverse in *H. ochracea*), less bent tubus of median lobe laterally (Fig. 61), apical margin of male tergite VIII with minute crenulation (Fig. 62) (with teeth in *H. ochracea*), and spermatheca with fewer coils (Fig. 66) (8–9 in *H. cryptica* and about 15–17 in *H. ochracea*).

Distribution.

Origin	Nearctic
Distribution	Canada: NB, AB
New records	New provincial record: Canada, Alberta: Ft. McMurray, 15 km N Mariana Lake,
	56.1848°N, 111.9513W, Hammond window-trap, F-82-3-4, 1997.06.23, F-82-3-
	2, 1997.06.10 (NoFC) 2 females; Slave Lake, 11 km N town Slave Lake, 55.4045°N,
	114.6431°W, Hammond window-trap, H-82-3-3, 1997.06.18 (NoFC) 1 female.
References	Klimaszewski et al. 2006, Webster et al. (2016)

Natural history. All New Brunswick specimens of *H. cryptica* were captured in Lindgren funnel traps or flight intercept traps in various forest types (Webster et al. 2016). These included a red oak forest, an old mixed forest with red oak, mixed forests, a hardwood forest on an island in a river, an old-growth northern hardwood forest, an old-growth white spruce and balsam fir forest, an old jack pine forest, an old red pine forest, and an old white pine stand (Webster et al. 2016). The Alberta specimens were captured in June in window traps attached to aspen snag in boreal aspen stands harvested and burned 15 years previously.

Comments. This species is most likely continuously distributed from New Brunswick to Alberta.



Figures 60–66. *Hylota cryptica* Klimaszewski & Webster: **60** habitus in dorsal view **61** median lobe of aedeagus in lateral view **62** male tergite VIII **63** male sternite VIII **64** female tergite VIII **65** female sternite VIII **66** spermatheca. Scale bar of habitus = 1 mm; remaining scale bars = 0.2 mm.

Acknowledgements

We thank Pamela Cheers, English Editor (LFC), who edited the first draft of the manuscript, and Diane Paquet (LFC) for formatting it. We appreciate the help of M. Labrecque in providing Figs 42–48. This research was supported by Natural Resources Canada.

References

- Bernhauer M (1909) Neue Aleocharini aus Nordamerika. (Col.) (4. Stück.). Deutsche Entomologische Zeitschrift 1909(4): 515–528.
- Bousquet Y, Bouchard P, Davies AE, Sikes D (2013) Checklist of beetles (Coleoptera) of Canada and Alaska. Pensoft Publishers, Sofia-Moscow, 402 pp.
- Casey TL (1906) Observations on the staphylinid groups Aleocharinae and Xantholinini, chiefly of America. Transactions of the Academy of Sciences of St. Louis 16: 125–434.
- Casey TL (1911) New American species of Aleocharinae and Myllaeninae. Memoirs on the Coleoptera 2. The New Era Printing Co., Lancaster, Pennsylvania, 245 pp.
- Fenyes A (1909) New Aleocharinae of the United States. Entomological News 20: 418–425.
- Gouix N, Klimaszewski J (2007) Catalogue of aleocharine rove beetles of Canada and Alaska. Pensoft, Sofia-Moscow, 165 pp.
- Gusarov VI (2003) Revision of some types of North American aleocharines (Coleoptera: Staphylinidae: Aleocharinae), with synonymic notes. Zootaxa 353: 1–134.
- Klimaszewski J, Winchester NN (2002) Aleocharine rove beetles (Coleoptera Staphylinidae) of the ancient Sitka spruce forest on Vancouver Island, British Columbia, Canada. Mémoires de la Société royale belge d'Entomologie 40: 3–126.
- Klimaszewski J, Webster RP, Savard K (2009) First record of the genus *Schistoglossa* Kraatz from Canada with descriptions of seven new species (Coleoptera, Staphylinidae, Aleocharinae). ZooKeys 22: 45–79. doi: 10.3897/zookeys.22.153
- Klimaszewski J, Sweeney J, Price J, Pelletier G (2005) Rove beetles (Coleoptera: Staphylinidae) in red spruce stands, eastern Canada: diversity, abundance, and descriptions of new species. The Canadian Entomologist 137: 1–48. doi: 10.4039/n03-123
- Klimaszewski J, Langor D, Pelletier G, Bourdon C, Perdereau L (2011) Aleocharine beetles (Coleoptera, Staphylinidae) of the province of Newfoundland and Labrador, Canada. Pensoft Publishers, Sofia-Moscow, 313 pp.
- Klimaszewski J, Pelletier G, Germain C, Work T, Hébert C (2006) Review of *Oxypoda* species in Canada and Alaska (Coleoptera, Staphylinidae, Aleocharinae): systematics, bionomics, and distribution. The Canadian Entomologist 138: 737–852. doi: 10.4039/n05-064
- Klimaszewski J, Godin B, Langor D, Bourdon C, Lee S-I, Horwood D (2015) New distribution records for Canadian Aleocharinae (Coleoptera, Staphylinidae), and new synonymies for *Trichiusa*. ZooKeys 498: 51–91. doi: 10.3897/zookeys.498.9282
- Klimaszewski J, Pelletier G, Germain C, Hébert C, Humble LM, Winchester NN (2001) Diversity of *Placusa* (Coleoptera: Staphylinidae, Aleocharinae) in Canada, with descriptions of two new species. The Canadian Entomologist 133: 1–47. doi: 10.4039/Ent1331-1
- Lohse GA, Smetana A (1985) Revision of the types of species of Oxypodini and Athetini (*sensu* Seevers) described by Mannerheim and Mäklin from North America (Coleoptera: Staphylinidae). The Coleopterists Bulletin 39: 281–300.
- Majka CG, Klimaszewski J (2008) New records of Canadian Aleocharinae (Coleoptera: Staphylinidae). ZooKeys 2: 85–114. doi: 10.3897/zookeys.2.7
- Majka CG, Klimaszewski J (2010) Contributions to the knowledge of the Aleocharinae (Coleoptera, Staphylinidae) in the Maritime Provinces of Canada. ZooKeys 46: 15–39. doi: 10.3897/zookeys.46.413

- Seevers CH (1951) A revision of the North American and European staphylinid beetles of the subtribe Gyrophaenae (Aleocharinae, Bolitocharini). Fieldiana Zoology 32: 655–762. doi: 10.5962/bhl.title.2816
- Seevers CH (1978) A generic and tribal revision of the North American Aleocharinae (Coleoptera: Staphylinidae). Fieldiana Zoology 71: i-vi, 1–289.
- Webster RP, Klimaszewski J, Pelletier G, Savard K (2009) New Staphylinidae (Coleoptera) records with new collection data from New Brunswick, Canada. I. Aleocharinae. ZooKeys 22: 171–248. doi: 10.3897/zookeys.22.152
- Webster RP, Klimaszewski J, Bourdon C, Sweeney JD, Hughes CC, Labrecque M (2016) Further contributions to the Aleocharinae (Coleoptera, Staphylinidae) fauna of New Brunswick and Canada including descriptions of 27 new species. ZooKeys 573: 85–216. doi: 10.3897/zookeys.573.7016