

ABB MEASUREMENT & ANALYTICS | DATA SHEET

Series 4234-500 and 4234-600 Katharometer power supply units



Measurement made easy

The constant-current supply for all your katharometer applications

Constant-current DC supply

for use with the ABB range of katharometers

Certified intrinsically safe (option)

- ATEX 😔 II (1)G
- CENELEC [EEx ia] IIC (-20 °C ≤Ta≤ +55 °C)

Can replace earlier power supply models

mounting-strap adapters available for ease of installation

General

The 4234-500 and 4234-600 series of katharometer power supply units are constant-current DC supplies, designed for use with the ABB range of katharometers.

• Models 4234-500 and 4234-501:

- are certified intrinsically safe ATEX (Ex) II (1)G CENELEC [EEx ia] IIC (-20 °C ≤Ta≤ +55 °C) for use with the ABB intrinsically safe katharometers types 6539960/J or K and 6548001.
- are available as 350 mA DC (or lower) constant-current output units only. Other versions have the option of higher or lower outputs to suit the katharometer duty and calibration, plus an additional 10 V DC supply for temperature-controlled katharometers.
- replace the earlier models 4234-000/02 and 4234-000/01 respectively and variations to the earlier BASEEFA Certification to SFA 3012 permit use of the new units as replacements in systems certified to that earlier standard. Where such requirements are to be met a mounting strap adapter kit (part no. 4234519) is required to enable use of the existing 4234000 mounting centers.

• Models 4234-600 and 4234-601:

 are uncertified and are intended for use with all other models of katharometer in the 6700, 6510/6515 and 6517 series.

Full details of all the available options are shown in **Specification** on page 4.

Specification

4234-500 and 4234-501

Power supply

• Series 4234-501 115 V AC 50/60Hz • Series 4234-500 230 V AC 50/60Hz Supply limits ±15 % Voltage variation 46 to 64 Hz Frequency range **Power consumption** 30 W max. **Fuse ratings** L & N (F2 and F3) 250 mA (T) (20 x 5 mm) 250 V A, 1500 A h.b.c. cartridge type DC line (F1) 400 mA (F) (250 V AC) Load One katharometer (12.5 Ω max.) plus interconnecting cable (1.5 Ω max.)

Output

Output

180, 250 or DC (constant current)

Output regulation

- Within ±0.8 % for:
- a) Load variation ±15 %
- b) Supply variation ±6 %
- c) Ambient temperature ±10 °C (50 °F)

Ripple

Less than 17.5 V across 10 Ω load peak to peak

Output stability

Within ±0.7 % of initial setting over a period of one month with load resistance, supply voltage and ambient temperature at nominal stated values Maximum load

12.5 Ω (one katharometer)

Environmental

Protection

IP30 (NEMA 1)

Ambient temperature range

–20 to 55 °C (–4 to 131 °F)

Mounting centres

140 × 110 mm (5.5 × 4.3 in)

Overall dimensions ($h \times w \times d$)

170 × 160 × 110 mm (6.7 × 6.3 × 4.3 in) Weight

```
2.12 kg (0.96 lb) approx.
```

Intrinsically safe certification

[Ex ia Ga] IIC (–20 °C ≤Ta≤ +55 °C)

BASEEFA Certificate No. BAS01 ATEX7041

4234-600 and 4234-601

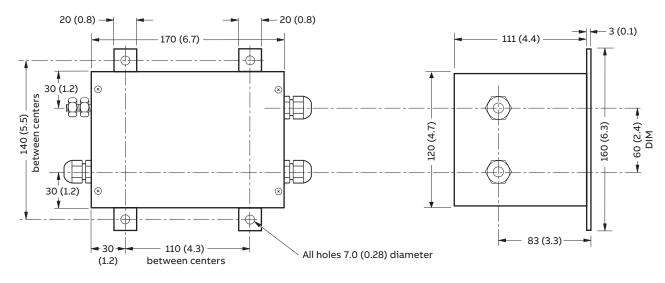
	Power supply						
	 Series 4234-601 	115 V AC 50/60 Hz	2				
	 Series 4234-600 	230 V AC 50/60 H	Z				
	Supply limits						
	Voltage variation	±15 %					
	Frequency range	46 to 64 Hz					
	Power consumption						
	Katharometer		3.5 W max.				
	Katharometer with ten	Katharometer with temperature control					
	Fuse ratings						
	L and N	250 mA (T) (20 x	5 mm) 250 V A,				
		1500 A h.b.c. car	tridge type				
	DC line	400 mA (F) (250	V AC)				
	Auxiliary 10 V DC line	1 A (F) (250 V AC)				
	DC output						
	Optional, stabilized 500, 400, 350, 250 or 180 mA						
	Load						
	One katharometer (12.	5 Ω max.)					
	plus interconnecting ca	able (1.5 Ω max.)					
	Output						
	Output						
	180, 250, 350, 400 or 5	00 mA DC (constar	nt current)				
	Output regulation						
	Within ±0.8 % for:						
	a) Load variation ±15 %						
	b) Supply variation ±6 %						
c) Ambient temperature ±10 °C (50 °F)							
	Ripple						
	Less than 17.5 V across	10 Ω load peak to	peak				
Output stability							
	Within ±0.7 % of initial setting over a period of one month						
	with load resistance, supply voltage and ambient						
temperature at nominal stated values							
	Auxiliary output						
	10 V DC nominal at 1 A for katharometer						
	temperature control						
	Environmental						
	Protection						
	IP30 (NEMA 1)						
Ambient temperature range							
–20 to 55 °C (–4 to 131 °F)							
Mounting centers							
	140 × 110 mm (5.5 × 4.3	33 in)					
	Overall dimensions (h \times w	× d)					
	160 × 170 × 111 mm (6.3	8 × 6.7 × 4.4 in)					
	Maight						

2.12 kg (4.7 lb) approx.

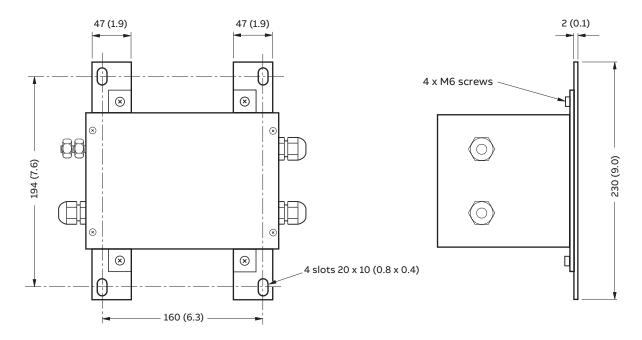
Weight

Overall dimensions

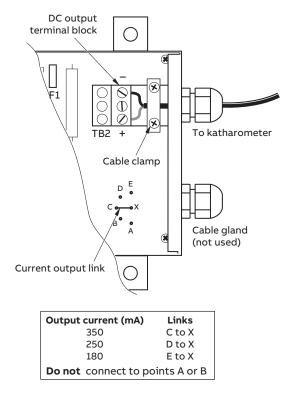
Dimensions in mm (in)

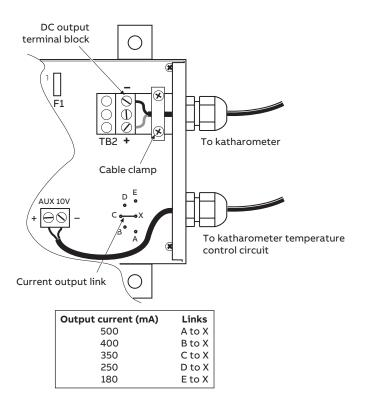


4234-500 and 4234-600 Series



4234-500 and 4234-501 with 4234000 mounting adapter kit

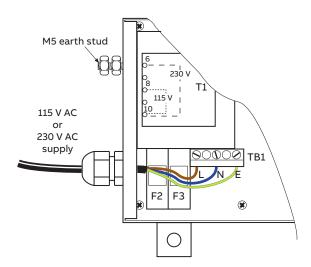




DC output current ranges for 4234-600 series

Electrical connections

DC output current ranges for 4234-500 series



AC connections for 4234-500/600 series

Ordering information

Series 4234-500 or 4234-600 katharometer power supply unit 4234/		х х	x	Х
Approval				
Intrinsically safe	5	0		
Non-intrinsically safe	6	0		
Power supply				
230 V AC		0		
115 V AC		1		
Output mA				
350*			0	
180*			1	
250*			2	
400			3	
500			4	
Manual				-
English				C
German				1
French				2
Spanish				3
Italian				4

* Applicable only to intrinsically safe (4234/50X) power supply units



ABB Limited Measurement & Analytics

Oldends Lane Stonehouse, Gloucestershire GL10 3TA UK Tel: +44 (0)1453 826 661 Fax: +44 (0)1453 829 671

ABB Inc.

Measurement & Analytics

125 E. County Line Road Warminster, PA 18974 USA Tel: +1 215 674 6000 Fax: +1 215 674 7183

abb.com/measurement

We reserve the right to make technical changes or modify the contents of this document without prior notice. With regard to purchase orders, the agreed particulars shall prevail. ABB does not accept any responsibility whatsoever for potential errors or possible lack of information in this document.

We reserve all rights in this document and in the subject matter and illustrations contained therein. Any reproduction, disclosure to third parties or utilization of its contents – in whole or in parts – is forbidden without prior written consent of ABB.

© Copyright 2018 ABB. All rights reserved. DS/4234-EN Rev. F 10.2018